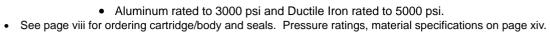
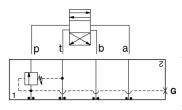


## **ISO 03 SANDWICH BODIES**

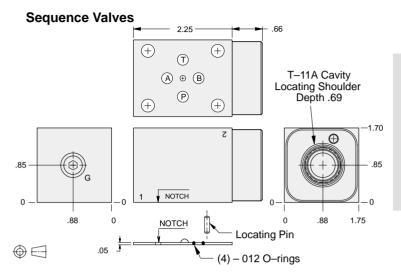


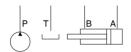




**FUNCTION** 

In to P





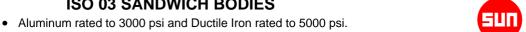
Gage Port (Plugged)	ALUMINUM		DUCTILE IRON	
	Model Code	List Price	Model Code	List Price
.25 NPTF	EBW		EBW/S	
.25 BSPP	EBW/M		EBW/T	

TYPICAL CARTRIDGES USED WITH BODIES SHOWN ABOVE					
2	Pilot Operated Sequence Valve				
	RSDC Page 2.06				
2 1	Pilot Operated "Kick-Down" Sequence Valve				
	SQDB Page 2.08				
2	Direct Acting Sequence Valve with Reverse Free Flow Check				
	SCCA Page 2.12				
OTHER VALVES:					

12.035

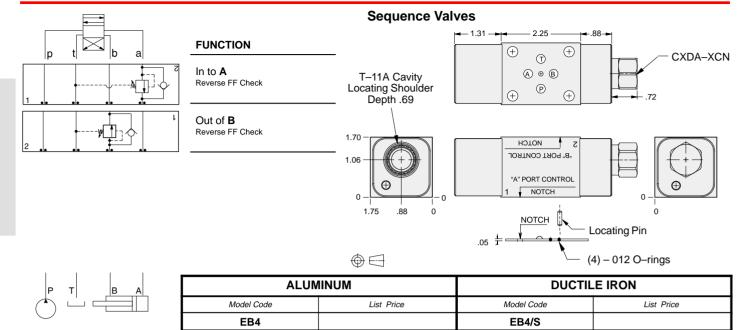


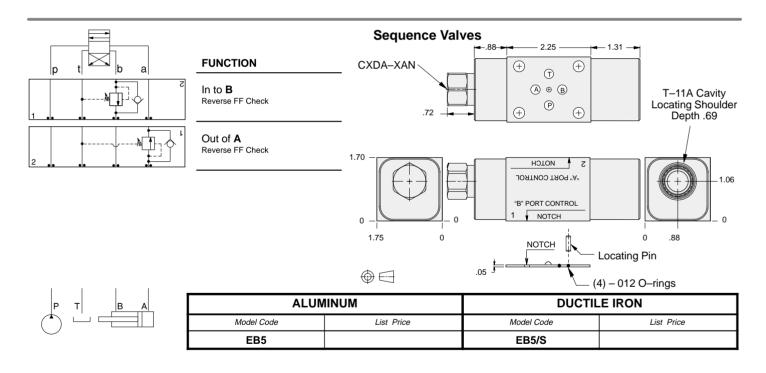
## **ISO 03 SANDWICH BODIES**



See page viii for ordering cartridge/body and seals. Pressure ratings, material specifications on page xiv.







TYPICAL CARTRIDGES USED WITH BODIES SHOWN ABOVE				
21	Pilot Operated Sequence Valve			
	RSDC Page 2.06			
2 1	Pilot Operated "Kick-Down" Sequence Valve			
	SQDB Page 2.08			
OTHER VALVES:				