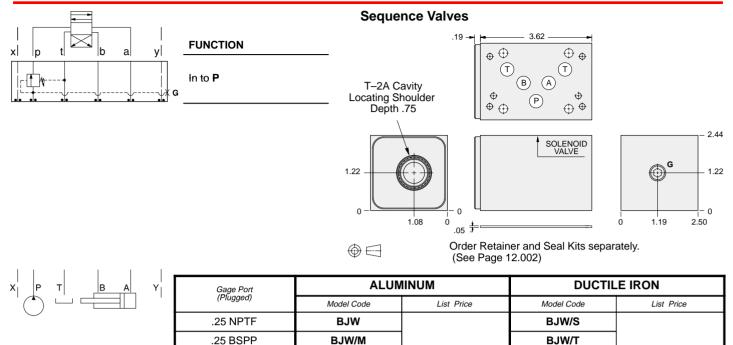


## **ISO 05 X,Y SANDWICH BODIES**

Aluminum rated to 3000 psi and Ductile Iron rated to 5000 psi.
See page viii for ordering cartridge/body and seals. Pressure ratings, material specifications on page xiv.

344



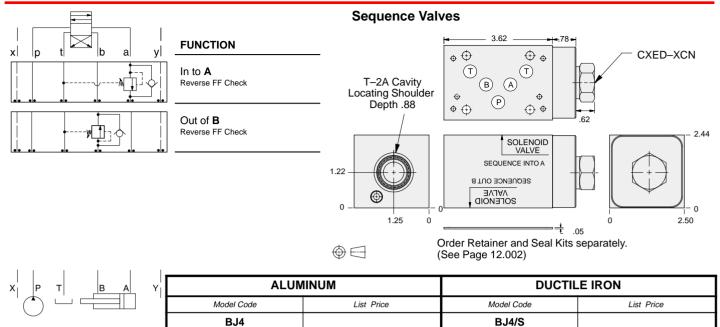
TYPICAL CARTRIDGES USED WITH BODIES SHOWN ABOVE				
2	Pilot Operated Sequence Valve		Direct Acting Sequence Valve with Reverse Free Flow Check	
	RSFC Page 2.06		SCEA Page 2.12	
	Pilot Operated "Kick–Down" Sequence Valve			
	SQFB Page 2.08			
Air Pilot 4	Air Controlled, Pilot Operated Sequence Valve			
	RSFE Page 2.10			
OTHER VALVES:		-	·	

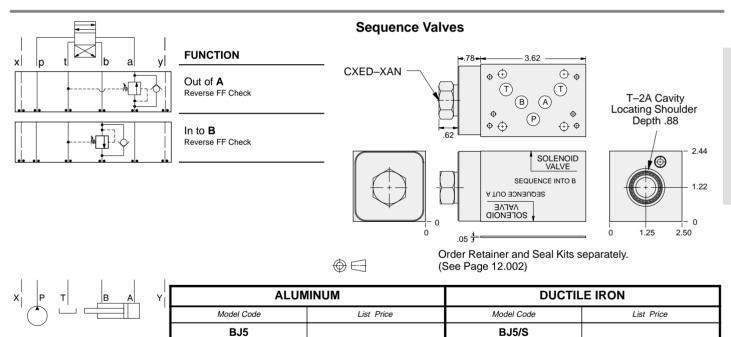


## **ISO 05 X,Y SANDWICH BODIES**

Aluminum rated to 3000 psi and Ductile Iron rated to 5000 psi.
See page viii for ordering cartridge/body and seals. Pressure ratings, material specifications on page xiv.







TYPICAL CARTRIDGES USED WITH BODIES SHOWN ABOVE				
2	Pilot Operated Sequence Valve			
	RSFC Page 2.06			
	Pilot Operated "Kick–Down" Sequence Valve			
	SQFB Page 2.08			
*~~~9ini ◆93 2	Air Controlled, Pilot Operated Sequence Valve			
	RSFE Page 2.10			
OTHER VALVES:				