

Sun 740 Series Low- & High-Power Coils

FLeX COMPATIBLE Works with Sun FLeX Series Solenoid Valves

SIX COIL VOLTAGES

12, 14, 24, 28 Vdc 115/230 Vac


CONNECTOR OPTIONS

DIN & Deutsch

OPTIMIZED DRIVERS

Uses the Sun XMD single- and dual-coil drivers





LOW- & HIGH-POWER COILS: DC & AC VERSIONS WITH DIN & DEUTSCH CONNECTORS

TABLE OF CONTENTS

Technical Features	2
Technical Specifications	3
Models & Configurations	4
Dimensional Drawings	5
Compatibility & Accessories	6

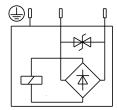
sunhydraulics.com/models/ electronics/coils/740-series-flex

TECHNICAL FEATURES

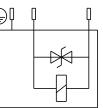
MODEL 740 SERIES COILS 17- & 25-W IN VDC & VAC VERSIONS

- All coil windings utilize Class N, (392° F [200 °C] rated) wire.
- The standard Vdc coil does not include a transient voltage suppression (TVS) diode and should only be used when surge suppression is included elsewhere in the electrical system. If no surge suppression is included in the circuit, the coil version with TVS diode should be used.
- Power cable with mating connector is required and is not included with the coil.
- The coil is magnetically symmetrical and can be mounted in either direction on the solenoid tube for best cabling access without affecting performance.
- For optimum proportional performance, an amplifier with current sensing and adjustable dither should be used. Dither should be adjustable between 100 250 Hz.
- IP rating is dependent on the coil connector and the mating connector used.
- Connector options include DIN 43650 A and Deutsch DT04-2P. A Deutsch connector accessory with flying leads is available to accommodate other connector and wire-end options.
- All coils are fully RoHS compliant. Restricted materials less than 0.1% total by weight.
- The external steel shell is zinc-nickel plated (1000-hour salt fog protection).

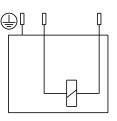
INTERNAL WIRING DIAGRAM CIRCUITRY



CIRCUIT DIAGRAM AC COIL



CIRCUIT DIAGRAM DC COIL



CIRCUIT DIAGRAM DC COIL (without TVS diode)

ONLY 740-2**** COILS (DIN 43650 A) HAVE GROUND CONNECTION

FLeX Series

TECHNICAL SPECIFICATIONS

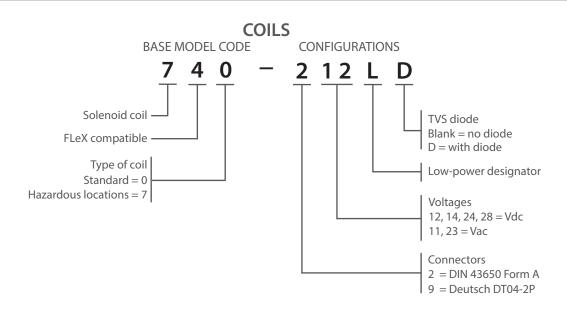
MODEL 740 SERIES COILS 17- & 25-W IN VDC & VAC VERSIONS

TECHNICAL SPECIFICATIONS	LOW-POWER	HIGH-POWER	
Power Consumption (cold) at Rated Voltage	17 W	25 W	
Ambient Temperature @ 100% Duty Cycle (Maximum)	100° C (212° F)	50° C (122° F)	
Operating Temperature Range	-30° to 110° C (-22° to 230° F)	-30° to 110° C (-22° to 230° F)	
Typical Coil Temp at 68°F (20°C) Ambient (@100% Duty Cycle)	80° C (176° F)	90° C (194° F)	
Voltages (Vdc)	12, 14, 24, 28 Vdc	12, 14, 24, 28 Vdc	
Voltages (Vac, 50/60-Hz operation)	115, 230 Vac	115, 230 Vac	
Operating Voltage Tolerance (AC & DC coils)	+10%/-15%	+10%/-15%	
Duty Cycle Rating	100%	100%	
Commenter Outions (Cool Datin va)	DIN 43650 Form A (IP65/IP67)	DIN 43650 Form A (IP65/IP67)	
Connector Options (Seal Ratings)	Deutsch DT04-2P (IP69K)	Deutsch DT04-2P (IP69K)	
Seal & Nut Kit - Coil	990-740-006	990-740-006	
Transient Voltage Suppression (TVS) Diode	Optional for DC, Standard for AC	Optional for DC, Standard for AC	
Solenoid Tube Diameter	0.62 in (16 mm)	0.62 in (16 mm)	
Coil Nut Torque	4.5 lbf in (0.51 N-m)	4.5 lbf in (0.51 N-m)	
Coil Weight	6.4 oz (181 g)	9.6 oz (272 g)	
PROPORTIONAL PERFORMANCE DATA			
Maximum Control Current	12 Vdc (820 mA) 24 Vdc (420 mA)	12 Vdc (1140 mA) 24 Vdc (580mA)	
Nominal Resistance at 68° F (20° C)	See table on P 4		

MODEL 740 SERIES COILS 17- & 25-W IN VDC & VAC VERSIONS

MODEL CODE EXPLANATION

Sun 740 Series Solenoid Coils have a three-digit base model number. Each of the digits in the sequence has significance as shown in the model code explanation below. Configuration codes identify connection option, voltage, low- or highpower coil, and with or without surge suppression diode. All modifiers are not applicable for every model.



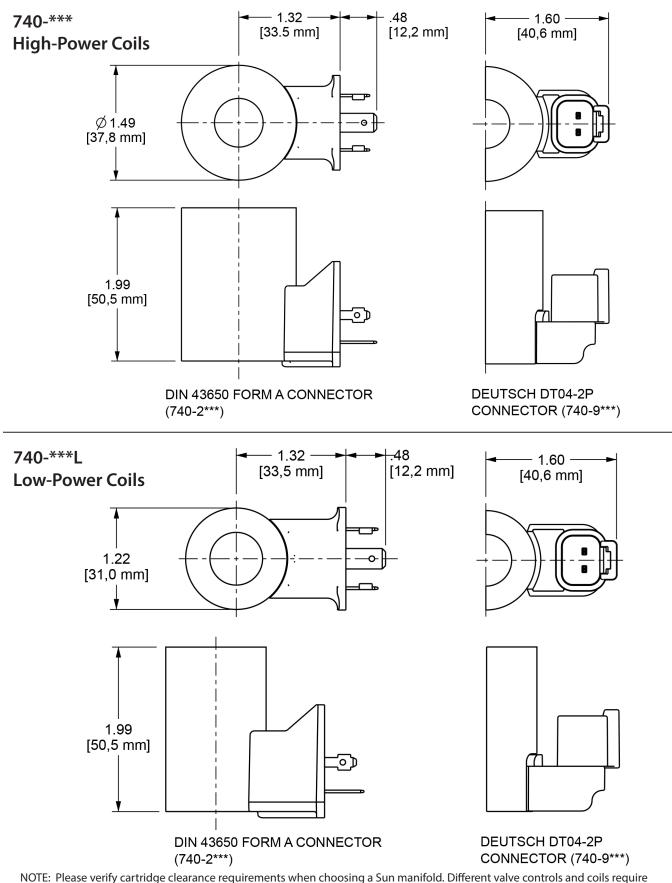
COIL CONFIGURATION OPTIONS

Low-Power (17-W) & High-Power (25-W) Coils

Voltage	DIN 43650 Form A (IP65/IP67)		Deutsch DT04-2P (IP69K)	Resistance @20°C (ohms) ±10% (with diode*)		TVS Diode (Nominal) Breakdown Voltage	
Fondage	High-Power	Low-Power	High-Power	Low-Power	High-Power	Low-Power	(with diode*)
12 Vdc	740-212	740-212L	740-912	740-912L	5.8 Ω	8.5 Ω	68 Vdc
14 Vdc	740-214	740-214L	740-914	740-914L	7.8 Ω	11.5 Ω	68 Vdc
24 Vdc	740-224	740-224L	740-924	740-924L	23.0 Ω	33.9 Ω	68 Vdc
28 Vdc	740-228	740-228L	740-928	740-928L	31.4 Ω	46.1 Ω	68 Vdc
115 Vac	740-211	740-211L	N/A	N/A	416 Ω	612 Ω	250 Vac
230 Vac	740-223	740-223L	N/A	N/A	1686 Ω	2479 Ω	400 Vac
* Above model codes are shown without transient voltage suppression (TVS) diodes. To order Series 740 coils with a TVS diode, append model code with "D" (Example: 740-212LD).							

FLeX Series

DIMENSIONAL DRAWINGS



MODEL 740 SERIES COILS 17- & 25-W IN VDC & VAC VERSIONS

VALVE COMPATIBILITY

Our 740 Series low- and high-power coils are compatible with the FLeX family of solenoid-operated directional, proportional and relief valves and newly released non-FLeX solenoidoperated valves. For a complete list of compatible valves for each coil, please refer to the coil model on our website:

https://www.sunhydraulics.com/models/electronics/coils/740-series-flex

ACCESSORIES

XMD Single- and Dual-Output Drivers

The XMD is a single- or dual-output driver used with solenoid-operated electro-proportional valves for the mobile and industrial hydraulic industries. The driver can be mounted on a manifold using the standard mount clip or directly to the 740 Series low- and high-power coils using an optional coil-mount clip.

DESCRIPTION	PART NUMBER
Single-output PWM driver w/ standard mounting bracket	XMD-01
Dual-output PWM driver w/ standard mounting bracket	XMD-02

Wire Harnesses

DESCRIPTION	PART NUMBER
Wire harness, 2-pin Deutsch-to-Metri-Pack Conversion	991-717
Wire harness, 2-pin Deutsch-to-Amp Jr Timer Conversion	991-718
Wire harness, 2-pin Deutsch-to-Twin-Lead Conversion	991-719





Sun Hydraulics Headquarters Sarasota, Florida USA (1) 941 362 1200 Sun Hydraulics Limited Coventry England +44 2476 217 400 sales@sunuk.com

Sun Hydraulics Korea Corp. Incheon Korea +82 3281 31350 sales@sunhydraulics.co.kr Sun Hydraulik GmbH Erkelenz Germany +49 2431 80910 sales@sunhydraulik.de

Sun Hydraulics China Co. Ltd. Shanghai P.R. China +86 2151 162862 sunchinainfo@sunhydraulics.com Sun Hydraulics Corp. (India) Bangalore India +91 8028 456325 sunindiainfo@sunhydraulics.com

Sun Hydraulics Corp. (S.America) Rosario, Argentina +54 9 341 584 3075 ventas@sunhydraulics.com

August 2018